14

TA-16,16L



■ Applications

Building equipment | Industrial equipment | Building complex

■Features

- All parts, except for the valve disc, gasket, L-shaped hose joint (TA-16L), are made of stainless steel, offering high resistance to corrosion and durability.
- Wide working pressure range (0.01 to 1.0 MPa) ensures stable exhaust capacity.
- 3. Can be installed in small space because of compact body.



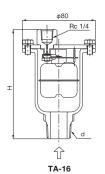
■Specifications

Model		TA-16	TA-16L	
Application		Cold and hot water		
Working pressure		0.01-1.0 MPa		
Maximum temperature		90°C		
Material	Body, cover	Stainless steel		
	Valve disc	FKM		
	Gasket	FKM		
	Float	Stainless steel		
Connection	Inlet	JIS R (P.V common core)		
	Outlet	JIS Rc screwed	φ6 (Hose bore)	

■Dimensions (mm) and Weights (g)

·TA-16

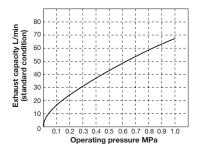
Nominal size	d	Н	Weight	
15A	R 1/2	118	660	
20A	R 3/4	120	680	
25A	R 1	124.5	740	

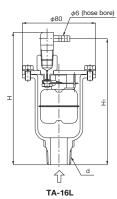


·TA-16L

Nominal size	d	H1	Н	Weight
15A	R 1/2	136	143	700
20A	R 3/4	138	145	720
25A	R1	142.5	149.5	780

■ Exhaust Capacity Chart





■ Option for TA-16

Available with manual valves, swivel joints (capable of turning 360 degrees), etc. (made of brass) as piping connection parts for the exhaust ports of air vent valves. · L-shaped hose joint · Manual valve · Manual valve · Swivel joint · Swivel copper · Swivel hose joint with hose joint (R 1/4 x Rc 1/4) (R 1/4 x φ 6) $(R 1/4 \times \phi 6)$ with copper joint pipe joint (R 1/4 x φ8) $(R 1/4 \times \phi 6)$ (R 1/4 x φ8) ·For other connection parts, please contact us.

■Precautions for Installation

- · Remove foreign matter and scales from the lines and install the valve vertically where the air likely gathers.
- · Install the stop valve (cock or gate valve) at the inlet side of air vent valve in order to do maintenance.
- · There might be a possibility of leakage by scale inside the pipe so please install the point of outlet side not to back flow to the drainage channel.
- · Stop the stop valve and disassemble and clean the valve body and valve seat in case of leakage caused by the scale inside the piping.